# LINCOLN PARK ELEMENTARY SCHOOL

2023-2024 SCHOOL PERFORMANCE PLAN



### **Student Success Goal**

By June 2024, Lincoln Park will increase the overall English Language Arts (ELA) Smarter Balance Assessment (SBAC) proficiency to 30% school wide. By June 2024, Lincoln Park will increase the overall MATH proficiency to 27% school wide. Lincoln Park will increase the percentage of students growing adequately to 'Catch Up' or 'Keep up' with 'Meets Standard' (Level 3) by 20% on the ELA SBAC and 18% on the Math SBAC.

To support students to achieve this goal, we will:

- 1. Create a master schedule that facilitates a daily 45-minute block for focused interventions in ELA and Math
- 2. Hire a long-term substitute that will commit to remaining at Lincoln Park for the duration of the school year utilizing the Elementary and Secondary School Emergency Relief Fund (ESSER) grant to support Tier I instruction and Interventions.
- 3. Hire a Teacher Assistant utilizing Title I funding to support Tier I instruction and Interventions.

### Student, Staff, and Family Partnerships Goal

The Student Chronic Absenteeism rate will be reduced from 18% to 13% by June 2024.

To support students and families to achieve this goal, we will:

- 1. The dean of students and counselor will monitor student attendance by running weekly attendance reports and will communicate with parents regarding student 20-day monitors.
- 2. The attendance clerk will call daily for all students whose attendance is not verified for that day.
- 3. Create a reinforcement system for students regarding attendance and progress.
- 4. The school will celebrate students with appropriate attendance through Recognize Outstanding Achievement and Awards (ROAR) and student recognition.

## **Resources for Parents and Families**

# Quick Tips for Parents and Families

**Get involved!** Contact Heather Curtis for information about volunteering with our school.

**Stay connected!** Let the front office know if your phone number, email, or home address has changed.

**Know your child's teachers!** We are here to support your child's learning journey.

#### **Resource Links**

#### **Infinite Campus Parent Portal**

See your child's grades, assignments, attendance information and important updates

www.washoeschools.net/ICparent

#### **Family Resource Centers**

Basic needs assistance, resource referrals, and help with accessing services like SNAP www.washoeschools.net/FRC

#### **Care Solace**

Free and confidential help to access mental health care providers in your community

www.washoeschools.net/Care

# Lincoln Park Elementary

2022-2023



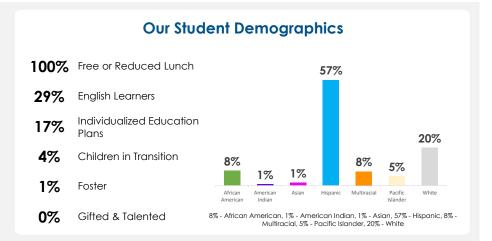
#### **OUR WCSD PROMISE**

We will know every student by NAME, STRENGTH AND NEED so they graduate prepared for the future they choose and we will deliver on this promise in partnership with our FAMILIES and COMMUNITY.



#### **Total Enrollment**

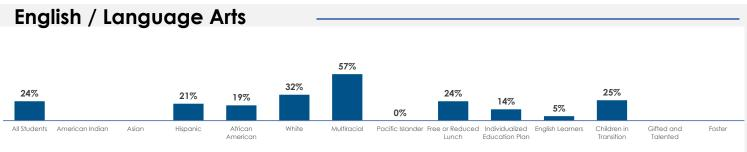
423



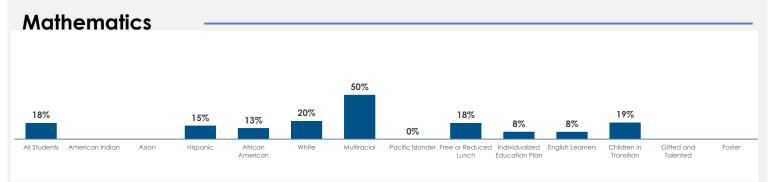


# Smarter Balanced Assessment Percent Achieving 'At or Above' Standard





English / Language Arts: Percentage achieving "At or Above" standard (2022-2023): 24% - All Students, \* - American Indian, \* - Asian, 21% - Hispanic, 19% - African American, 32% - White, 57% - Multiracial, 0% - Pacific Islander, 24% - Free or Reduced Lunch, 14% - Individualized Education Plan, 5% - English Learners, 25% - Children in Transition, \* - Gifted and Talented, \* - Foster



Mathematics: Percentage achieving "At or Above" standard (2022-2023): 18% - All Students, \* - American Indian, \* - Asian, 15% - Hispanic, 13% - African American, 20% - White, 50% - Multiracial, 0% - Pacific Islander, 18% - Free or Reduced Lunch, 8% - Individualized Education Plan, 8% - English Learners, 19% - Children in Transition, \* - Gifted and Talented, \* - Foster



8%

Percentage of students achieving 'At or Above' Standard



18%

Percentage of students missing 10% or more of school days

Scan to see more data!



<sup>\*</sup> Data are intentionally left blank when the student population that makes up the data point are less than 10 (N < 10).